## Benepali™ Autoinjector Pen

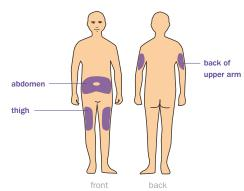
#### **Quick Use Guide**

This quick use guide is a shortened version of the patient information leaflet. These instructions are supplied as a guide only.

Please read the full patient information leaflet before you use your pen for the first time.¹

REMOVE THE PRE-FILLED PEN FROM THE REFRIGERATOR 15-30 MINS PRIOR TO INJECTION TO REDUCE PAIN.

## CHOOSE AN INJECTION SITE

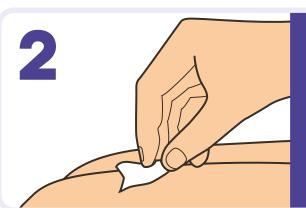


THE BENEPALI™ PRE-FILLED PEN IS FOR A SUBCUTANEOUS INJECTION. IT SHOULD BE INJECTED INTO THE THIGH, ABDOMEN, OR BACK OF THE UPPER ARM. ROTATE THE SITE FOR EACH INJECTION.

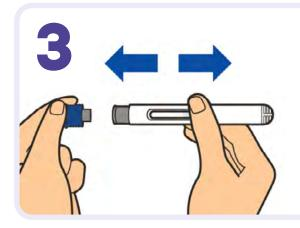
- ▶ If you are injecting into the abdomen, choose a site that is at least 5 cm away from the belly button.
- **Do not** inject into areas that are red, hard, bruised, or tender.
- **Do not** inject into scars or stretch marks.
- ▶ If you have psoriasis, do not inject into any raised, thick, red, or scaly skin patches, or lesions.



1 WASH YOUR HANDS WITH SOAP AND WATER.



- 2 WIPE THE SKIN AT THE INJECTION SITE WITH AN ALCOHOL SWAB.
- **Do not** touch this area again before giving the injection.

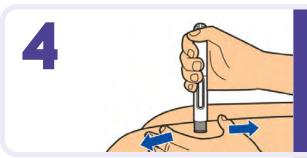


- 3 PULL THE NEEDLE CAP STRAIGHT OFF AND DISPOSE OF IT IN THE BIN OR SHARPS CONTAINER.
- **Do not** twist or bend the needle cap while removing it, as this may damage the needle.
- **Do not** recap the needle.
- Never recap the needle.

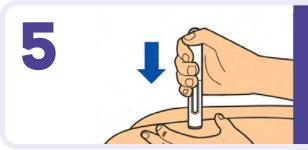


## Benepali™ Autoinjector Pen

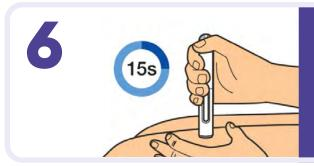
#### **Quick Use Guide (cont.)**



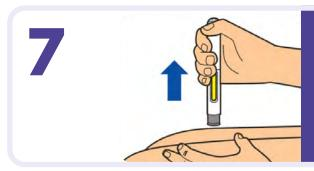
- 4 | GENTLY STRETCH THE SKIN AT THE CLEANED INJECTION SITE.
- Position the pre-filled pen approximately 90 degrees to the skin.
- **Do not** pinch the skin.
- Stretching the skin creates a firm surface.



- 5 | FIRMLY PRESS THE PRE-FILLED PEN DOWN INTO THE SITE TO START THE INJECTION.
- ▶ The device will click when the injection begins.
- Continue to hold the pre-filled pen firmly pressed into the site.
- ▶ The device will click a second time.



- 6 AFTER THE SECOND CLICK, COUNT SLOWLY TO 15 TO MAKE SURE THAT THE INJECTION IS COMPLETE.
- **Do not** release pressure against the injection site before the injection is complete.
- **Do not** move the pre-filled pen during the injection.



#### **7** | REMOVE THE EMPTY PEN FROM THE SKIN.

- ▶ The needle guard will completely cover the needle.
- Check for the yellow plunger rod in the window to confirm that the full dose has been delivered.

#### **DISPOSAL**



# DISPOSE OF THE EMPTY PEN IN AN APPROVED SHARPS CONTAINER

Check with your healthcare provider for instructions on how to properly dispose a filled sharps container.

**Do not** throw the sharps container in household bin.

Do not recycle.

Always keep the container out of the sight and reach of children.

#### Adverse events should be reported.

To report an adverse event please use the relevant telephone contact numbers you will find here.

Alternatively, email: medinfo.europe@biogen.com



België/Belgique/Belgien

Biogen Belgium NV/S.A Tél/Tel: + 32 (0)2 808 5947

**БЪЛГАРИЯ** 

Ewopharma AG Representative Office TeA: + 359 249 176 81

Česká republika

Biogen (Czech Republic) s.r.o. Tel: + 420 228 884 152

**Danmark** 

Biogen (Denmark) A/S Tlf: + 45 78 79 37 53

**Deutschland** 

Biogen GmbH Tel: + 49 (0)30 223 864 72

**Eesti** 

Ewopharma AG Eesti filiaal Tel: + 372 6 68 30 56

ΕΛΛΆΔΑ

Genesis Pharma S.A. THA: + 30 211 176 8555

España

Biogen Spain, S.L. Tel: + 34 931 790 519

France

Biogen France SAS Tél: + 33 (0)1 776 968 14

Hrvatska

Ewopharma d.o.o Tel: + 385 (0)1777 64 37

**Ireland** 

Biogen Idec (Ireland) Ltd. Tel: +353 (0)1513 33 33

Ísland

Icepharma hf. Sími: + 354 800 9836

**Italia** 

Biogen Italia s.r.l. Tel: + 39 (0)6 899 701 50

КÝПРОС

Genesis Pharma (Cyprus) Ltd THA: + 357 22 00 04 93

Latvija

Ewopharma AG pārstāvniecība Tel: + 371 66 16 40 32 Lietuva

Ewopharma AG Atstovybė Tel: +370 52 14 02 60

Luxembourg/Luxemburg

Biogen Belgium NV/SA Tél/Tel: +35 227 772 038

Magyarország

Biogen Hungary Kft. Tel: + 36 (0)6 1848 04 64

Malta

Pharma.MT Ltd Tel: + 356 27 78 15 79

**Nederland** 

Biogen Netherlands B.V. Tel: +31 (0)20 808 02 70

Norge

Biogen Norway AS Tlf: + 47 21 93 95 87

Österreich

Biogen Austria GmbH Tel: + 43 (0)1 267 51 42

Polska

Biogen Poland Sp. z o.o. Tel.: + 48 22 116 86 94

**Portugal** 

Biogen Portugal Sociedade Farmacêutica Unipessoal, Lda Tel: + 351 308 800 792

România

Ewopharma AG Representative Office Tel: + 40 377 881 045

Slovenija

Biogen Pharma d.o.o. Tel: + 386 (0)1 888 81 07

Slovenská republika

Biogen Slovakia s.r.o. Tel: + 421 (0)2 333 257 10

Suomi/Finland

Biogen Finland Oy Puh/Tel: + 358 (0)9 427 041 08

**Sverige** 

Biogen Sweden AB Tel: +46 (0)8 525 038 36

**United Kingdom** 

Biogen Idec Limited Tel: +44 (0)20 360 886 22